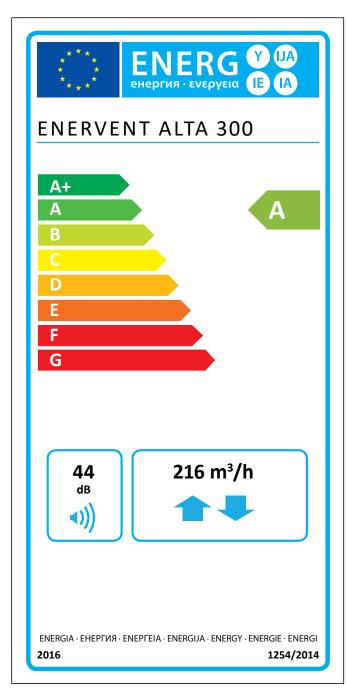
Enervent Alta

COMPREHENSIVE TECHNICAL DETAILS



Enervent Alta

Alta 300 is a ventilation unit for residential and other smaller spaces. The Alta 300 is specially designed for spaces where there is no dedicated location for the unit. The unit can easily be placed eg in a folded ceiling or in a wardrobe, while it can be connected to the ooker hood in the kitchen. The unit's simple but ingenious structure and low pressure drop ensure a cheap and safe operation.



The information on the energy label for this product has been defined with local demand control. Local demand control means that the ventilation unit continuously regulates the fan speed(s) and flow rates based on more than one sensor. Please remember to connect all local senseors (some sold as extra equipment) in order to accieve the declared energy

Technical details

General information

Reference flow rate according to

EcoDesign directive (50 Pa)

Air volume flow 50 – 313 m³/h

Pressure difference 15 – 125 Pa

Leakage external < 5 % (test pressure 300 Pa)

internal < 5 %

216 m³/h

Duct sizeØ 160 mmWeight40 kgStandard filters, 2 x cassette filterF7/M5

Filter dimensions (W x H x D) 293 x 225 x 28 mm

P class IP44 (external control IP20)

Condense connection ¼"internal thread

Nominal voltage 230 V

Nominal current Motors 2,4 A total

Electrical fter heating 3,5 A

Fans

Supply and exhaust air fan type Ebm-Papst
Supply and exhaust air motor type G3G146-ED19-10

Nominal voltage 230 V (AC), EC-type with internal elec-

tronics

Type of fan blade Radial forward

Nominal power 118 W

Acoustical data 65 dB(A) DIN 45635-1 ISO 3745

Fan control eWind control 4 situations (away, home, boost, timer controlled boost). In each situation both

fans can be fine adjusted separately.

Heat exchanger

Heat exchanger type Rotating heat exchanger

 $\begin{tabular}{ll} Material & Aluminium \\ Heat exchanger surface & 28 m^2 \end{tabular}$

Heat exchanger dimensions $\,$ 240 x 200 mm (60 $\mu)$

Heat exchanger motor 5 W

Heat exchanger efficiency 75 – 85 % p.a.

Other information

Material inside cover Steel sheet, zinc coated Material outside cover Steel sheet, zinc coated

800 W

800 W

Standard electric after heater efficiency
Standard electric pre heater efficiency

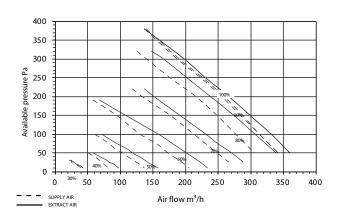
(Arcti models)

Sound levels	L _w (dB)	L_{PA} (10 m ²)
Room		
32 l/s	35,4	31,4
50 l/s	40,6	36,6
71 l/s	45,4	41,4
91 l/s	49,2	45,2



Characteristics

Alta supply and extract air characteristic curves with F7/M5 filters



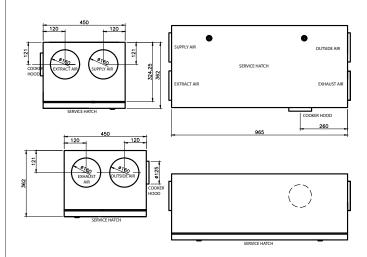
Installation

Alta can be installed hanging from the roof with the service hatch downwards. It can also be installed lying on a surface with the service hatch upwards or to the side. All the cabling is brought out of the unit at the factory as standard.

Dimension drawings

Right handed unit





Left handed unit



