# **Enervent Pinion**

A SMALL, SILENT UNIT FOR APARTMENTS



## **Enervent Pinion**

The **Enervent Pinion** unit is a very silent small unit best suited for apartments and other small spaces. The unit offers multiple installation options; it can be used as a stand-alone unit or it can be installed jointly with a cooker hood. The unit and the cooker hood can either be physically connected or they can be in different spaces and connected by a duct.

The cooker hood can either be one recommended by Enervent or another suitable model. The Pinion unit can be connected to many different external controls and it makes a cost effective choice for big projects in i.e. apartment buildings.

#### Cooker hood

Pinion can be connected to a verity of cooker hoods. Enervent offers its own cooker hoods **standard plus** and **premium** in addition to Frankes cooker hoods 420 and 729. Any cooker hood that fulfills the following requirements can be used with the Pinion unit.

### Physically connected with the unit

- No fan
- Hood suitable for centralized ventilation and external control
- Lights with 230 VAC supply to the hood
- Grease filter
- Fully closing damper with timer. Timer with potential free tip information that boosts ventilation when the damper is open
- Duct connection in the middle
- Electrical connections for the cooker hood lighting on the

right side of the unit (front view)

- Suitable external measurements (width and depth)
- Fastening points are suitable for the unit frame

## Connected to the unit with a duct

- No fan
- Hood suitable for centralized ventilation and external control
- Lights with 230 VAC supply to the hood
- Grease filter
- Fully closing damper with timer. Timer with potential free tip information that boosts ventilation when the damper is open

#### INSTALLATION ALTERNATIVES



#### Stand alone

Pinion can be used as a standard ventilation unit. In this case the cooker hood connections (on of the top of the unit and one beneath) are plugged.

The unit must be installed in a warm (over  $+5^{\circ}$ C) space.



#### Physically connected to a cooker hood

Pinion can be installed in the kitchen above the stove with a cooker hood attached to it. In this case the cooker hood connection on top of the unit is plugged.



#### Connected to a cooker hood with a duct

Pinion can be connected to a cooker hood even though the unit is not installed in the kitchen above the stove. In this case the cooker hood connection beneath the unit is plugged.

#### **CONTROL SYSTEM**

enervent

Easy to commission!

#### eWind control system

Enervent has designed a new basic control system for its ventilation systems. The new control system is eWind and it is used with the control panel Enervent eWind.

The eWind control panel is super easy to use both for the end customer and for the installer. The control is pre-programmed at the factory for speedy installation. All settings can be managed from the control panel. No need for adjustments on the mother board.

#### Features:

- eWind control panel
- Four fan speeds
- After heating control in eight steps
- Eco mode
- Indication of filter change and maintenance need
- Humidity boosting with builtin humidity sensor
- Carbon dioxide boosting with transmitter sold as extra equipment
- Supreme sensor technology
- Can be connected to various building automations

#### ADDITIONAL EQUIPMENT

#### General



Design front plate



Mounting brackets for kitchen cabinet plate



Roof/wall mounting plate

#### **Cooker hoods**



Enervent standard plus
• white
• stainless steel



Enervent premiumwhite front liststainless steel front list



Franke 420 with active coal filter and fan • white • stainless steel



Franke 729 with active coal filter and fan • white • stainless steel

#### eWind control



Additional control panel eWind



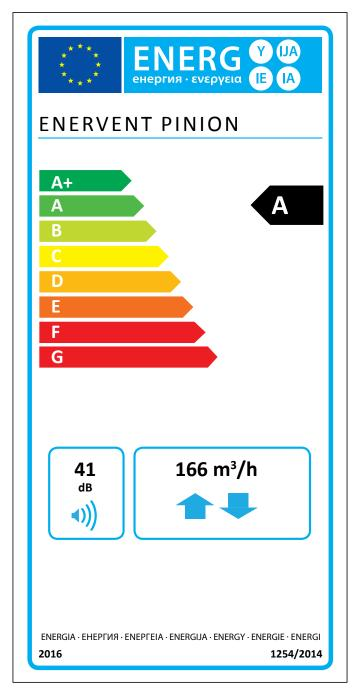
Home/away switch



Humidity transmitter



Carbon dioxide transmitter



The information on the energy label for this product has been defined with local demand control. Local demand control means that the ventilation unit continuously regulates the fan speed(s) and flow rates based on more than one sensor. Please remember to connect all local senseors (some sold as extra equipment) in order to accieve the declared energy class.

#### **Technical details**

#### General information

Reference flow rate according to EcoDesign directive (50 Pa)

Air volume flow

Pressure difference Leakage

Duct size Weight Standard filters, 2 x panel filter Filter dimensions (WxHxD)

IP class

Condense connection Nominal voltage Nominal current

#### Fans

Supply and exhaust air fan type Supply and exhaust air motor type

Nominal voltage

Type of fan blade Nominal power Acoustical data Fan control ECC/ESC control

#### Heat exchanger

Heat exchanger type Material Heat exchanger surface Heat exchanger dimensions Heat exchanger motor Heat exchanger efficiency

#### Other information

Material inside cover Material outside cover Standard electric after heater efficiency Standard electrical pre-heater (Arctic 800 W models)

| 24 to 158 Pa                                              |                      |  |  |  |
|-----------------------------------------------------------|----------------------|--|--|--|
| external < 5% (1<br>internal < 5%                         | test pressure 300Pa) |  |  |  |
| Ø 125 mm                                                  |                      |  |  |  |
| 53 kg                                                     |                      |  |  |  |
| F7/M5<br>432 x 273 x 25 mm (F7)<br>280 x 124 x 46 mm (F5) |                      |  |  |  |
| IP44 (external control IP20)                              |                      |  |  |  |
| 1/4" internal thread                                      |                      |  |  |  |
| 230 V                                                     |                      |  |  |  |
| Motors 1,8 A total                                        |                      |  |  |  |

Electrical after heating 1.7 A

20% scale.

186 m<sup>3</sup>/h

50...241 m<sup>3</sup>/h

| Ebm-Papst                                                                            |  |  |  |
|--------------------------------------------------------------------------------------|--|--|--|
| G3G146-ED23-56 (right handed unit)<br>G3G146-ED23-06 (left handed unit)              |  |  |  |
| 230 V (AC), EC-type with external elec-<br>tronics                                   |  |  |  |
| Radial forward                                                                       |  |  |  |
| 119 W                                                                                |  |  |  |
| 65 dB(A) DIN 45635-1 ISO 3745                                                        |  |  |  |
| 4 step (parallel running, possibility to drive supply -20% lower to +10% higher than |  |  |  |

exhaust). Each step can be adjusted within

Rotating heat exchanger Aluminium 23 m<sup>2</sup> 240 x 200 (60 μ) 5 W 75 – 85 % p.a.

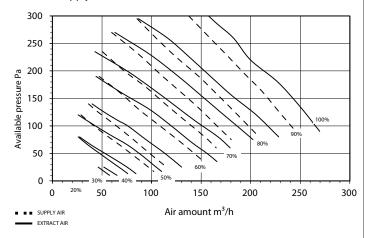
Steel sheet, zinc coated Steel sheet, zinc coated, powder painted 400 W

| Sound levels                             | L <sub>w</sub> | L <sub>wA</sub> |
|------------------------------------------|----------------|-----------------|
| Supply air duct                          | 74,6 dB        | 64,7 dB(A)      |
| Outside air duct                         | 63,1 dB        | 54,7 dB(A)      |
| Extract air duct                         | 62,5 dB        | 50,9 dB(A)      |
| Exhaust air duct                         | 62,5 dB        | 52,0 dB(A)      |
| Through casing                           | 52,8 dB        | 41,2 dB(A)      |
| -> 10 m <sup>2</sup> apsorption $L_{pA}$ | 37,2 dB(A)     |                 |



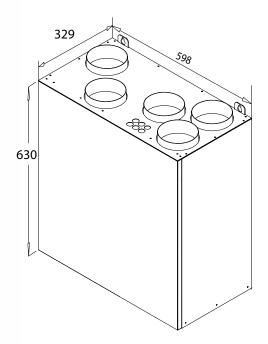
#### Characteristic

Pinion supply and extract air characteristic curves with F7/M5 filters

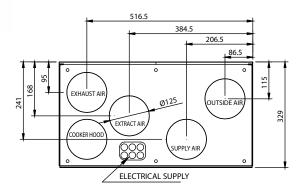


| Installation       |       |   |         |   |
|--------------------|-------|---|---------|---|
| Mounting           | Wall  | Х | Ceiling | Х |
| Frame alternatives | Right | Х | Left    | Х |

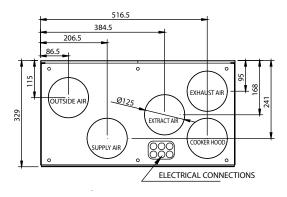
#### Dimension drawings



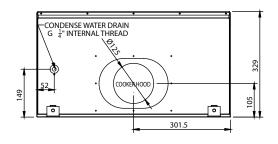
RIGHT



LEFT



#### BOTTOM



Enervent Zehnder Oy Kipinätie 1 FI-06150 Porvoo, Finland Tel: +358 207 528 800 enervent@enervent.com www.enervent.com

